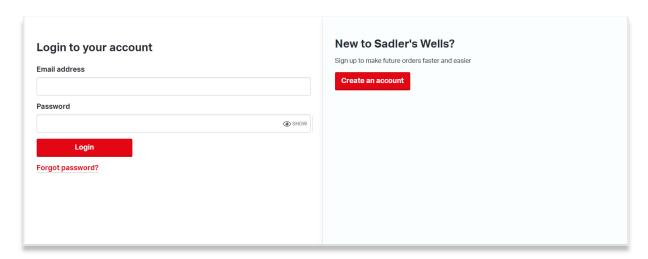



How to Access Tickets Online

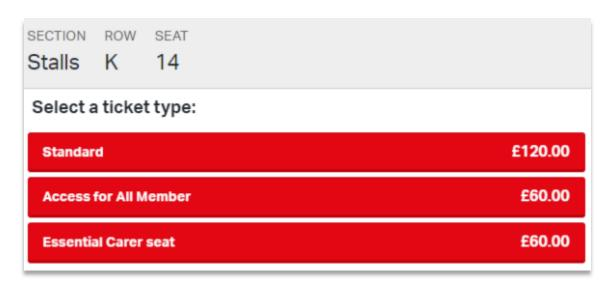
1. Log-in using the email address registered to your Access account:



2. Navigate to the production/date you are looking to book and click 'Get Tickets'. This will take you to our seating plan where you will be able to select your preferred seats.



3. Once you have clicked on the seat you wish to book, you will be able to select the price 'Access for all Member'. If you require an essential carer, click on a seat and choose the price 'Essential Carer seat'. As an access member you are entitled to one 'Access for All Member' ticket, and one 'Essential Carer seat' ticket. If you wish to book any further tickets, please select 'Standard'.



- 4. Once you have added your seats to your basket, you can proceed to checkout and input your payment details.
- 5. You will then receive a confirmation email detailing your order and a separate email with your e-tickets attached as a PDF. If you do not receive these, please check with your junk or spam folders, as occasionally our emails can end up here.

We look forward to welcoming you to Sadler's Wells!